

Today's Learning Objectives

Participants Will:

- Understand the purpose of the Housing Stabilization Learning Cohort
- Understand how to use the HSLC Toolbank to support local efforts to create and scale-up coordinated homelessness prevention
- Understand where to find and how to navigate the HSLC Hub

What is the HSLC and the HSLC Learning Circle?

What is the Housing Stabilization Learning Cohort (HSLC)?

• An innovation cohort of Built for Zero (BFZ) and other communities focused on co-creating local approaches to coordinating and targeting prevention resources to reduce homelessness and housing insecurity.

Our HSLC Learning Circles

 Our HSLC Learning Circles are regular Peer Learning opportunities for both BFZ and non-BFZ communities that occur through regular (bi-monthly) virtual sessions organized by the HSLC team. Sessions provide an opportunity for learning about new/innovative or best practices nationally, including emerging tools and learnings from the HSLC Learning Lab communities. Communities participating in the Learning Circles have access to the HSLC Toolbank, a growing bank of guidance, tools, templates, and community examples designed to support communities with completing the HSLC Foundational Priorities for developing and launching a Coordinated Homelessness Prevention system

COORDINATED HOMELESSNESS PREVENTION SYSTEMS:

Foundational Priorities

Our Theory of Change

By coordinating a common prevention approach and targeting resources, communities can improve housing stability overall while reducing inflow into literal homelessness and advancing racial equity.

1. Establish Core Team, Staff Roles, & Roadmap

- a. Dedicated lead organization and staff
- b. Diverse, representative Core Team with PLEH leaders
- c. Shared understanding of Coordinated Prevention
- d. Coordinated Prevention Roadmap

2. Examine Housing Insecurity & Emergency *Needs*

- a. Initial inflow investigation (data useability review, annual inflow analysis)
- b. Community interviews
- c. Housing insecurity heat mapping

3. Examine Housing Insecurity & Emergency Responses

- a. Environmental scan
- b. Community interviews
- c. Identification of new or current resources

4. Pilot Core Elements of Coordinated Prevention

- a. Pilot implementation plan
- b. Early implementation and testing
- c. Pilot review, learning, adjustment

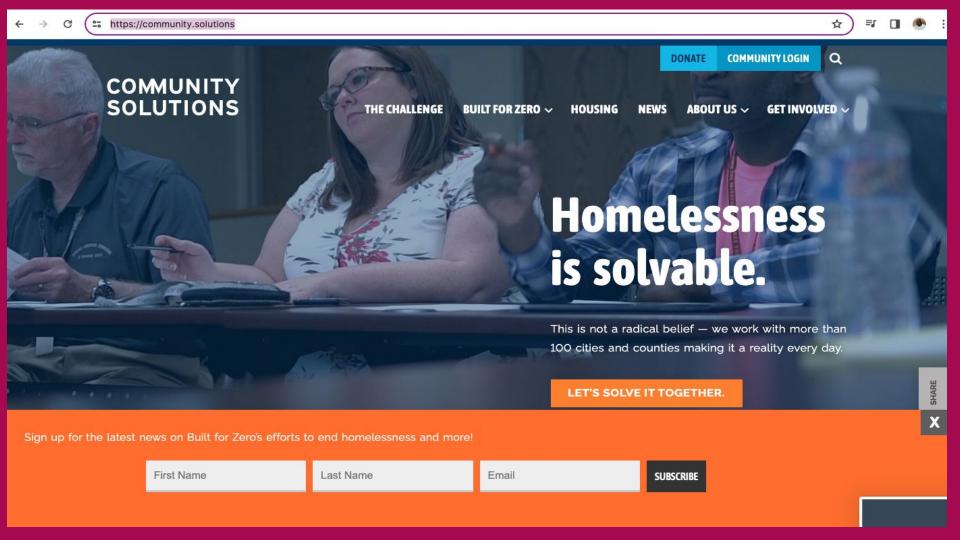
5. Scale & Implement Core Elements of Coordinated Prevention

- a. Updated pilot implementation and scaling plan
- b. Updated prevention roadmap

Session Topic:



Our Toolbank!



Key Features

- Description
- Audience
- HSLC Foundational Priority relationship
- Related Tools/Guidance

Built for Zero Housing Stabilization Learning Cohort (HSLC) GUIDE TO BUILDING YOUR CORE PREVENTION TEAM

March 2024

This working document is intended to be used by communities as a first step in building a Coordinated Prevention System that is designed in collaboration with key partners, Continuum of Care leadership, "upstream" service providers/partners, and people with lived experience of housing insecurity. Following the HSLC model and Foundational Priorities, communities should begin by building a local team that will organize and lead the planning, development, and implementation work. The local Core Prevention Team (Core Team) should be a diverse, representative group that includes people with lived experience of homelessness (PLEH). In addition to a Core Team, communities should identify a Lead Organization and staff to serve as the local Coordinator and a local Data Lead.

This document and related HSLC tools can be used to help communities identify and engage stakeholders who should be participating on your Core Prevention Team, including establishing *Boles and Responsibilities* for each entity, the estimated time/commitment needed, and the *Kev Indicators of An Effective Team*. This guide also includes worksheets to help you *Identify and Recruit Core Team Members* and offers suggested *Initial Steps* for successful team formation and implementation.

Audience:

- Backbone entity(ies)
- Local Core Prevention Team and key stakeholders

HSLC Foundational Priority:

• 1. Establish Core Team. Staff Roles. & Roadmap (months 1-2)

Topics:

- Roles & Responsibilities Of The Coordinated Homelessness Prevention Core
 Team & Local Leads/Coordinators
- Key Indicators Of An Effective Core Team
- Identifying & Recruiting Core Team Members
- Initial Steps For Successful Core Team Formation + Implementation

Related Tools/Guidance:

• Framework for Coordinated Homelessness Prevention

HSLC FRAMEWORK for Coordinated Homelessness Prevention

This working document summarizes our collective understanding of the *key concepts*, *foundational priorities*, and *core elements* of a *Coordinated Homelessness Prevention* "system" or approach for preventing literal homelessness and reducing housing insecurity. The foundational priorities and related activities can be used by communities to organize stakeholders around a common vision and *Coordinated Prevention Roadmap* that spells out key planning, development, and implementation steps.

Topics Covered

- Key prevention concepts, principles
- Housing Insecurity Scale
- Foundational priorities for starting a coordinated prevention system
- Core elements of a functioning coordinated prevention system

Foundational Priority


All

Audience

- Backbone Entity(ies)
- Core Prevention Teams

Type





Guide to Building A Core Team

This guide and incorporated tools are intended to be used by communities as a first step in building a local team that will organize/lead the planning, development, and implementation of a Coordinated Prevention System. This document can be used to help communities identify and engage key partners who should be participating on the Core Prevention Team, including establishing *Roles and Responsibilities* for each entity. This guide includes the *Key Indicators of An Effective Team*, worksheets to help you *Identify and Recruit Core Team Members* and offers suggested *Initial Steps* for successful team formation and implementation.

Topics Covered

- Roles & Responsibilities of a Core Team
- Key Indicators of Effective Core Teams
- Tips & Considerations for Identifying / Recruiting Diverse Representation for the Core Team
- Initial Steps for Successful Team Formation & Implementation

Foundational Priority

1A & 1B

Audience

Backbone Entity(ies) & Core Prevention Teams

Type

Guidance/Tool

<u>Doc</u>

PLEH Engagement/Support Guidance

This guidance assists communities in developing a strategy and determining the structure that is best for their current circumstances and needs to integrate people with lived experience of homelessness (PLEH) into their coordinated prevention work.

Topics Covered

- PLEH Engagement/Support Guidance
- Why it is Important to Engage People with Lived Expertise and Other Diverse Leaders for Your Core Team
- PLEH Engagement Structures/Models
- PLEH Compensation and Job Descriptions
- Strategy for Recruiting/Engaging and onboarding PLEH

Foundational Priority

• 1A & 1B

Audience

- Backbone Entity(ies)
- Core Prevention Teams

Type

Housing Insecurity & Emergency Needs Assessment Guide

This document provides guidance for examining community data to better understand the characteristics and service needs of people who experience homelessness and severe housing insecurity.

Topics Covered

- Examining HMIS data useability
- Conducting annual inflow analysis
- Conducting community interviews
- Creating a Housing Insecurity Heat Map

Foundational Priority

2A, 2B, 2C

Audience

- Core Prevention Teams
- HMIS Data Leads/Analysts

Type

Housing Insecurity & Emergency Resources Assessment Guide

This document provides guidance and access to a template that can be used for conducting an environmental scan of currently available community prevention resources, completing community interviews to gain a fuller understanding of how people access those resources, as well as considerations for aligning and developing partnerships to support a Coordinated Prevention approach.

Topics Covered

- Environmental Scan
- Coordinated Homelessness Prevention Partner Types
- Community Interviews

Foundational Priority

• 3A, 3B

Audience

Core Prevention Teams

Type

Coordinated Prevention Pilot Implementation Plan Template

The purpose of this template is to assist communities with developing an actionable plan to pilot one or more Core Elements of a Coordinated Prevention System. This could include key elements such as developing partnerships in neighborhoods with higher housing insecurity, testing housing-focused screening and partner referral approaches, offering training to select partners on Housing Problem-Solving, incorporating flexible financial assistance into targeted prevention/diversion programs, and testing processes for prioritizing timely access to other existing community resources when needed for households with the highest imminent risk for literal homelessness.

Foundational Priority

4A

Audience

Core Prevention Teams

Type

Template

Housing Insecurity Screening Tool

The Housing Insecurity Screening tool is a standardized tool for determining the immediate material risk of a person or household relative to literal homelessness. The tool can be adapted to incorporate additional or modified screening questions and used with Coordinated Prevention partners to ensure consistent screening and immediate referral to assistance for people with higher housing insecurity.

Foundational Priority


4B

Audience

Implementing providers

Type

Template w/guidance



Community Roadmap for Coordinated Prevention

This Coordinated Prevention *Roadmap* is intended to be used as a local, individualized *community action plan*. The purpose of this tool is to serve as a guide that the Core Prevention Team can adapt and reference on a regular basis to 1) Assess where you are related to the HSLC Foundational Priorities, 2) identify the priorities anand necessary steps that are needed as you create your Coordinated Prevention system, and 3) track actions for each priority step (who + by when) for ensuring forward movement. This Roadmap should be an **iterative document** that is reviewed and updated regularly by the community Lead and Core Prevention Team.

Foundational Priority

• 1D

Audience

- Community Lead/Backbone entity(ies)
- Core Prevention Team and key partners

Type

• Template to be adapted to meet community preference





Your Valuable Feedback is Appreciated!

https://forms.gle/USmKeaBUixRPSXPLA



Interested in Joining Our Learning Circles?

https://forms.gle/p9gqZFBbb4ZbxRVc6



More information

community.solutions

Antonio Caffey acaffey@community.solutions



COORDINATED HOMELESSNESS PREVENTION SYSTEMS:

Core Elements (v.2)

- Coordinated Prevention Partners: community partners formally engaged as Access Points & Service Providers across a wide variety of community-based and cross-sector settings.
- 2. Coordinated Prevention Access & Services: Housing
 Problem-Solving, flexible financial assistance, and prioritized
 access to other existing community resources that reduce imminent
 risk homelessness and help to stabilize housing.
- **3. Coordinated Prevention Manual, Tools, and Guidance**: for Access Points and Service Providers to consistently and equitably identify and assist higher priority households.
- **4. Coordinated Prevention** *Training*: regular training for Access Point and Service Provider partner staff on key skills, community resources, and all things housing.
- **5. Coordinated Prevention Management and Support**: ongoing backbone entity to lead and support partner recruitment, training, coordination, reporting, analysis, and ongoing system improvement and development.

Lived Experience of Prevention Slides & Conversation/Interview Guide(s)

(purpose)

Foundational Priority

- 2B
- 3B

Audience

Core Prevention Teams

Type

• Template w/guidance

Community Toolbank: Sample System Handbooks, Provider Guidance, Training Materials

Coordinated Prevention System materials from various providers

Foundational Priority

4B

Audience

Backbone entity(ies)

Type

Templates and examples